For PulsesPlus™ batteries

HLC-1550A



AA Size Hybrid Layer Capacitor (HLC)

Notice: Use as part of PulsesPlus™ battery only.

Consult with Tadiran to confirm applicability for specific application requirements.

Physical Characteristics

| Length | 51.5 mm. max. |
|----------|---------------|
| Diameter | 15.1 mm. max. |
| Weight | 18.8 g. max. |

Electrical Characteristics (for batteries stored at RT for 1 year or less)

| Capacity when charged to 3.67V | 560 As |
|--------------------------------|--------|
| Capacity when charged to 3.90V | 850 As |

Maximum Discharge Current

Continuous (without PTC) 2 A 1 second pulse (without PTC) 5 A

Operating temperature range -40 to +85 °C Storage temperature range -55 to +85 °C

Self discharge in PulsesPlusTM battery at RT $3 \mu A$ Self discharge in PulsesPlusTM battery at 80°C $15 \mu A$

Impedance at RT $< 100 \text{ m}\Omega$ at 1 kHz

Shelf life at different storage temperatures to 80% of initial capacity

| Temperature | HLC when not connected to a primary cell | HLC in <i>PulsesPlus</i> ™ battery |
|-------------|--|---------------------------------------|
| RT | 3 years | 10 years |
| 60°C | 4 weeks | 7 years |
| 80°C | 1 week | At least 1 year |

Safety Warnings (if HLC is not connected to primary cell)

The HLC is designed for use in a PulsesPlus $^{\text{TM}}$ battery or in low charge current as specified only.

The open-circuit voltage during storage shall not fall below 2.8V.

Discharging below 2.5V at RT may increase the HLC's internal impedance.

The maximum charge current, when HLC is not charged by primary cell, is 100 mA.

Maximum Charging Voltage is 3.95 V. Charging the HLC at above 3.95 V may lead to capacity loss and / or internal impedance rise.

Do not charge the HLC above 4.1V. Charging above 4.4V may cause the HLC to explode or vent violently.

Safety Compliance

The cells successfully passed the following tests:

Altitude simulation

Shock & Vibration

Short Circuit at RT and 57 °C

Heating at 130 °C

Forced Discharge

Crush

Impact

Temperature Cycling

Overcharge

PulsesPlus •



Key Features

- Up to 25 years lifetime and more
- Hermetically sealed (glass-to-metal)
- Wide operating temperature range
- Low self discharge
- Large number of cycles
- High output current
- High reliability
- Safe design
- Lightweight

Main Applications

- Utility Meters
- Asset, Container & Cargo Tracking
- RFID Devices
- Communication Equipment
- Internet of Things (IoT)
- Emergency and Medical devices
- Sonar Buoys

Ordering P/N:

 HLC-1550A/S
 61-1551-22000

 HLC-1550A/T
 61-1551-22150

 HLC-1550A/TP
 61-1551-32000

WARNING:

Fire, Explosion, And Severe Burn hazards. Do Not Crush, Disassemble, Heat Above 100°C, Short Circuit, Incinerate Or Expose Contents to water.

www.tadiranbatteries.com

THE INFORMATION PROVIDED HERE IS NECESSARILY OF A GENERAL NATURE. SINCE SPECIFIC PERFORMANCE DEPENDS ON ACTUAL OPERATING AND STORAGE CONDITIONS, OUR ENGINEERS WILL PROVIDE PARTICULAR APPLICATION INSTRUCTIONS UPON REQUEST. DATA SUBJECT TO REVISION WITHOUT NOTICE. ANY REPRESENTATION IN THIS BROCHURE CONCERNING PERFORMANCE ARE FOR INFORMATION PURPOSES ONLY AND NOT WARRANTIES, EITHER EXPRESSED OR IMPLIED, OF FUTURE PERFORMANCE. TADIRAN'S STANDARD LIMITED WARRANTY, STATED IN ITS SALES CONTRACT OR ORDER CONFIRMATION FORM IS THE ONLY WARRANTY OFFERED BY TADIRAN.

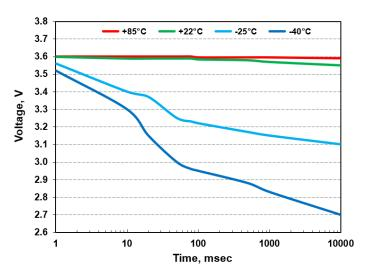
HLC-1550A

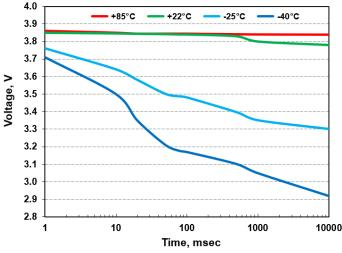


Performance Data

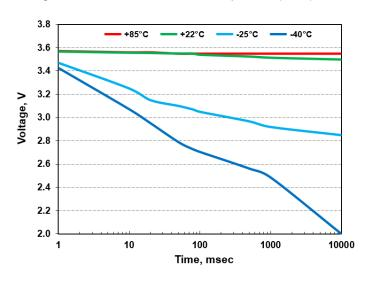
Voltage curves for HLC-1550A at Li/SOCI2 potential (3.67V), 750 mA

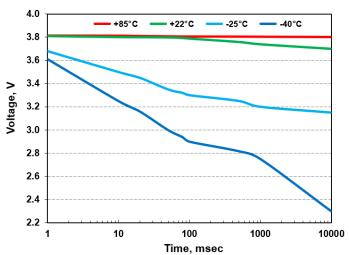
Voltage curves for HLC-1550A at Li/SO₂Cl₂ potential (3.90V), 750 mA



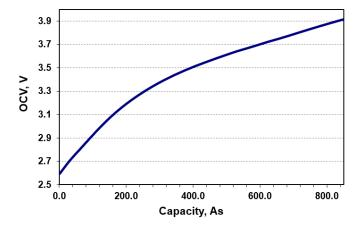


Voltage curves for HLC-1550A at Li/SOCl2 potential (3.67V), 1200 mA Voltage curves for HLC-1550A at Li/SO2Cl2 potential (3.90V), 1200 mA





Discharge capacity vs. OCV for HLC-1550A (at RT, 200 mA discharge)



THE INFORMATION PROVIDED HERE IS NECESSARILY OF A GENERAL NATURE. SINCE SPECIFIC PERFORMANCE DEPENDS ON ACTUAL OPERATING AND STORAGE CONDITIONS, OUR ENGINEERS WILL PROVIDE PARTICULAR APPLICATION INSTRUCTIONS UPON REQUEST. DATA SUBJECT TO REVISION WITHOUT NOTICE. ANY REPRESENTATION IN THIS BROCHURE CONCERNING PERFORMANCE ARE FOR INFORMATION PURPOSES ONLY AND NOT WARRANTIES, EITHER EXPRESSED OR IMPLIED, OF FUTURE PERFORMANCE. TADIRAN'S STANDARD LIMITED WARRANTY, STATED IN ITS SALES CONTRACT OR ORDER CONFIRMATION FORM IS THE ONLY WARRANTY OFFERED BY TADIRAN.